

M.A. ENGLISH

SECOND YEAR

FEES DETAILS FOR 2023 - 2024

Semester-3 Fees: $8000 + 6000 = 14000/-$

Semester-4 Fees: $8000 + 6000 = 14000/-$

Total Fees Payable = 28000/-

All Payment to be made online

If you do not have Net Banking facility / Debit Card / Credit Card then you have to generate a challan then produce that challan at any SBI branch to pay by cash.

Please Note: No Cash payment will be accepted without a valid challan.

LORETO COLLEGE, KOLKATA

Online Fees Payment

No Payment by Cheques will be accepted

Kindly pay your college fees by cash or through online mode

Please follow the instructions given below


To Make Online payment visit www.loretocollege.in and click on the icon



Go To www.loretocollege.in and click on the Online Payment Button

☎ 033-40055712 ✉ loretocollege1912@gmail.com / principal@loretocollege.in

🏠 Home 📖 E-Corner 📰 News Letter



Loreto College, Kolkata

Founded in 1912

Affiliated to University of Calcutta
NAAC Accredited 5 Star College in 2000
Re-accredited by NAAC in 2007 with 'A' Grade (2nd Cycle)
Re-accredited by NAAC in 2012 with 'A' Grade (3rd Cycle)
Re-accredited by NAAC in 2021 with 'A' Grade (4th Cycle)
College of Potential for Excellence


[Library Notice & Slot Booking](#)
[Important Notice for offline classes](#)
[Covid Protocols & Advisory](#)
[Medical Assistance](#)

ABOUT~ ACADEMIC~ NAAC IQAC NIRF CAMPUS LIFE~ SUPPORT~ E-RESOURCES~

ADMISSION~ ADMINISTRATIVE~


- Undergraduate
- B.Ed.
- M.A. in English
- Prospectus
- Online Fees Payment**

তারিখ / Date: 02/08/2021
জ্ঞাপন সংখ্যা / Memo no: WB/SAP/KOLKATA/ 194



सत्यमेव जयते

भारत सरकार / Government of India
महात्मा गांधी राष्ट्रीय ग्रामीण शिक्षा परिषद / Mahatma Gandhi National Council of Rural Education
उच्च शिक्षा विभाग/Department of Higher Education
शिक्षा मंत्रालय / Ministry of Education



Where there is Rural Wellbeing
there is Universal Prosperity

District Green Champion Certificate

This is to certify that Loreto College is hereby recognized as District Green Champion for Kolkata District for the Academic Year 2020-21. The Institution has successfully set up the

...View All Notices

⬆ ⬇

<https://www.loretocollege.in/loretocollege/onlinepayment.php>

Click On Make Online Payment Link



LORETO COLLEGE, KOLKATA

Online Fees Payment

No Direct Payment by Cash / Cheques will be accepted, Kindly Pay your fees by only through Online mode

Please Enter your correct Bill Book No. while paying online fees

INSTRUCTIONS TO MAKE ONLINE PAYMENT (B.A. / B.SC. For 2nd /3rd Year / Repeating Students)
INSTRUCTIONS TO MAKE ONLINE PAYMENT (B.ED.)

CLICK HERE TO MAKE ONLINE PAYMENT

Back

Step 1: Select the red-marked checkbox and click 'Proceed'



The Banker to Every Indian

Products & Services [Know More](#)

STATE BANK COLLECT
A MULTI-MODAL PAYMENT PORTAL

DISCLAIMER CLAUSE

डिस्क्लेमर क्लॉज़ हिंदी में देखने हेतु [यहां क्लिक करें](#).
[Click here](#) to view the disclaimer clause in Hindi.

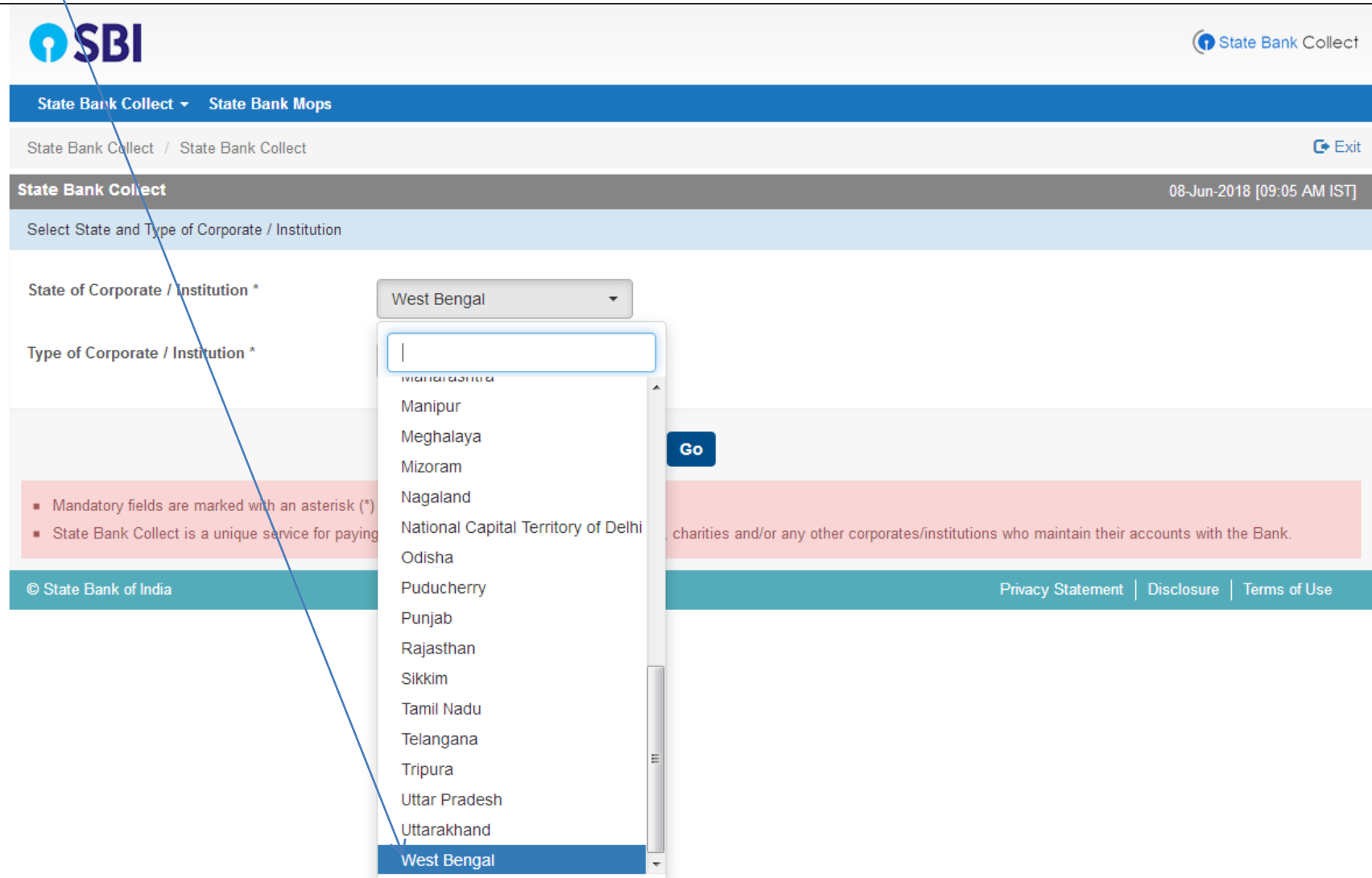
Terms Used:

- ▶ **Corporate Customer:** Firm/Company/Institution (F/C/I) collecting payment from their beneficiaries.
- ▶ **User:** The beneficiary making a payment to F/C/I for the services/goods availed.
- ▶ Bank shall not be responsible, in any way, for the quality or merchantability of any product/merchandise or any of the services related thereto, whatsoever, offered to the User by the Corporate Customer. Any disputes regarding the same or delivery of the Service or otherwise will be settled between Corporate Customer and the User and Bank shall not be a party to any such dispute. Any request for refund by the User on any grounds whatsoever should be taken up directly with the Corporate Customer and the Bank will not be concerned with such a request.
- ▶ Bank takes no responsibility in respect of the services provided and User shall not be entitled to make any claim against the Bank for deficiency in the services provided by the Corporate Customer.
- ▶ The User shall not publish, display, upload or transmit any information prohibited under Rule 3(2) of the Information Technology (Intermediaries guidelines) Rules, 2011.
- ▶ In case of non-compliance of the terms and conditions of usage by the User, the Bank has the right to immediately terminate the access or usage rights of the User to the computer resource of the Bank and remove the non-compliant information.

☒ I have read and accepted the terms and conditions stated above.
(Click Check Box to proceed for payment.)

Proceed

Step 2: Select the State as **West Bengal**



The screenshot shows the SBI State Bank Collect interface. At the top, the SBI logo is on the left, and 'State Bank Collect' is on the right. Below this is a blue navigation bar with 'State Bank Collect' and 'State Bank Mops'. A breadcrumb trail shows 'State Bank Collect / State Bank Collect' with an 'Exit' link. A grey header bar displays 'State Bank Collect' and the date/time '08-Jun-2018 [09:05 AM IST]'. The main content area has a light blue bar with the text 'Select State and Type of Corporate / Institution'. Below this are two form fields: 'State of Corporate / Institution *' and 'Type of Corporate / Institution *'. The 'State of Corporate / Institution *' dropdown menu is open, showing a list of Indian states and territories. 'West Bengal' is highlighted at the bottom of the list. A blue 'Go' button is to the right of the dropdown. A red warning box contains two bullet points: 'Mandatory fields are marked with an asterisk (*)' and 'State Bank Collect is a unique service for paying charities and/or any other corporates/institutions who maintain their accounts with the Bank.' The footer includes '© State Bank of India' on the left and 'Privacy Statement | Disclosure | Terms of Use' on the right.

SBI

State Bank Collect

State Bank Collect ▾ State Bank Mops

State Bank Collect / State Bank Collect [Exit](#)

State Bank Collect 08-Jun-2018 [09:05 AM IST]

Select State and Type of Corporate / Institution

State of Corporate / Institution *

Type of Corporate / Institution *

West Bengal

Go

■ Mandatory fields are marked with an asterisk (*)

■ State Bank Collect is a unique service for paying charities and/or any other corporates/institutions who maintain their accounts with the Bank.

© State Bank of India

[Privacy Statement](#) | [Disclosure](#) | [Terms of Use](#)

Step 3: Select the Type of Institution as **Educational Institution**

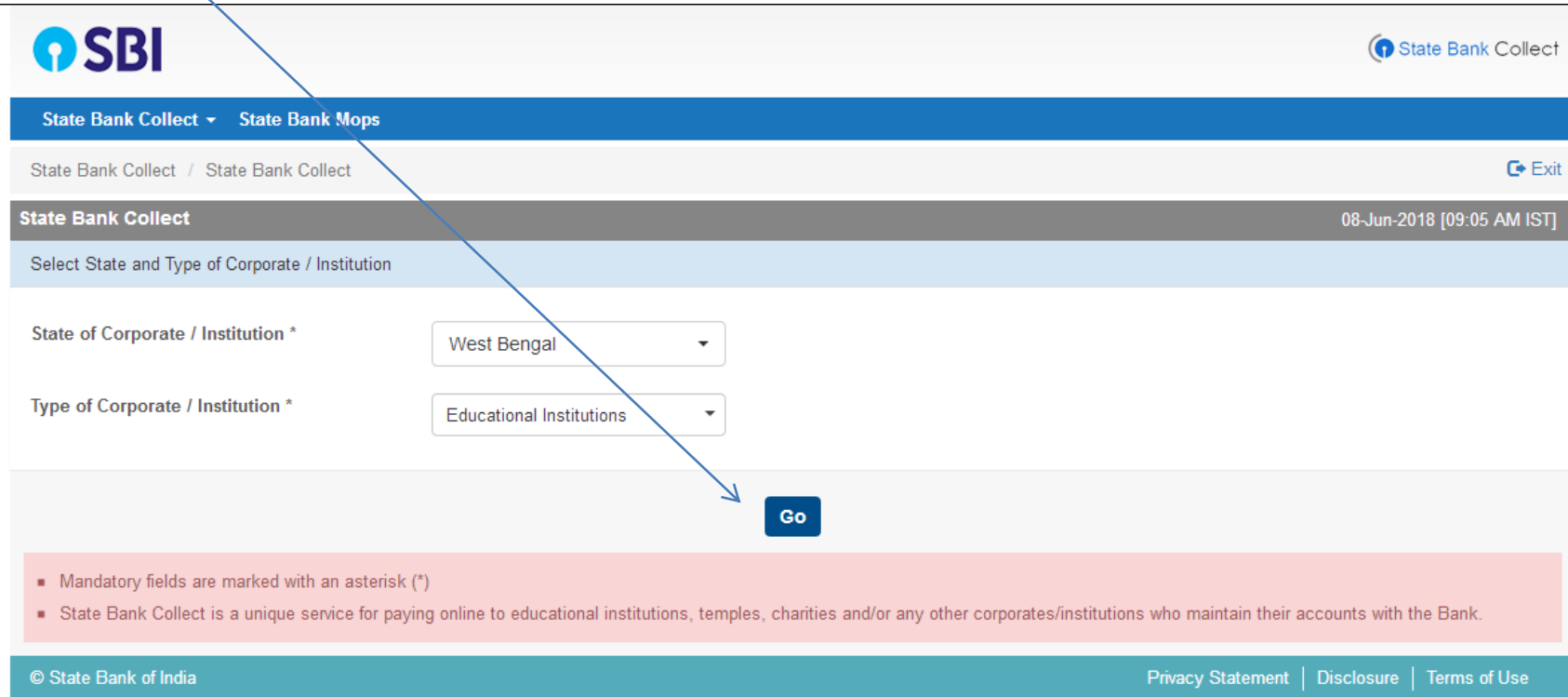
The screenshot displays the SBI State Bank Collect portal. At the top, the SBI logo is on the left, and 'State Bank Collect' is on the right. Below this is a blue navigation bar with 'State Bank Collect' and 'State Bank Mops'. A breadcrumb trail shows 'State Bank Collect / State Bank Collect' with an 'Exit' link. A dark grey bar contains 'State Bank Collect' and the timestamp '08-Jun-2018 [09:05 AM IST]'. A light blue bar prompts the user to 'Select State and Type of Corporate / Institution'.

The main form area has two dropdown menus. The first, 'State of Corporate / Institution *', is set to 'West Bengal'. The second, 'Type of Corporate / Institution *', is set to 'Educational Institutions'. A blue arrow points from the text 'Step 3: Select the Type of Institution as Educational Institution' to the 'Educational Institutions' option in the second dropdown menu. The dropdown menu is open, showing a list of options: '----- Select Type -----', 'Charitable Institutions', 'Commercial Services', 'Educational Institutions' (highlighted in blue), 'Govt Department', 'Hospital', 'Industry', 'Merchant', 'Others', 'PSU - PUBLIC SECTOR UNDERTAKING', and 'Recruitment'.

Below the dropdowns, a red box contains two bullet points: 'Mandatory fields are marked with an asterisk (*)' and 'State Bank Collect is a unique service for paying...'. To the right of the dropdowns is a blue 'Go' button. Below the 'Go' button, a red box contains the text: 's, charities and/or any other corporates/institutions who maintain their accounts with the Bank.'

The footer consists of a teal bar with '© State Bank of India' on the left and 'Privacy Statement | Disclosure | Terms of Use' on the right.

Step 4: Click on the Go Button



The screenshot shows the SBI State Bank Collect interface. At the top left is the SBI logo. At the top right is the text "State Bank Collect". Below this is a blue navigation bar with "State Bank Collect" and "State Bank Mops". Underneath is a breadcrumb trail "State Bank Collect / State Bank Collect" and an "Exit" button. A dark grey bar shows the date and time "08-Jun-2018 [09:05 AM IST]". Below this is a light blue bar with the text "Select State and Type of Corporate / Institution". The main form area has two dropdown menus: "State of Corporate / Institution *" with "West Bengal" selected, and "Type of Corporate / Institution *" with "Educational Institutions" selected. A blue "Go" button is positioned below these dropdowns, with a blue arrow pointing to it from the text "Step 4: Click on the Go Button". At the bottom, a pink box contains two bullet points: "Mandatory fields are marked with an asterisk (*)" and "State Bank Collect is a unique service for paying online to educational institutions, temples, charities and/or any other corporates/institutions who maintain their accounts with the Bank." The footer is a teal bar with "© State Bank of India" on the left and "Privacy Statement | Disclosure | Terms of Use" on the right.

SBI

State Bank Collect

State Bank Collect ▾ State Bank Mops

State Bank Collect / State Bank Collect [Exit](#)

State Bank Collect 08-Jun-2018 [09:05 AM IST]

Select State and Type of Corporate / Institution

State of Corporate / Institution * West Bengal ▾

Type of Corporate / Institution * Educational Institutions ▾

Go

- Mandatory fields are marked with an asterisk (*)
- State Bank Collect is a unique service for paying online to educational institutions, temples, charities and/or any other corporates/institutions who maintain their accounts with the Bank.

© State Bank of India Privacy Statement | Disclosure | Terms of Use

Step 5: Select Education Institution Name as **Loreto College** from the list

The screenshot displays the State Bank Collect portal interface. At the top, the SBI logo is on the left, and 'State Bank Collect' is on the right. Below this is a blue navigation bar with 'State Bank Collect' and 'State Bank Mops'. A breadcrumb trail shows 'State Bank Collect / State Bank Collect', and an 'Exit' button is on the right. A grey header bar contains 'State Bank Collect' and the timestamp '08-Jun-2018 [09:15 AM IST]'. The main content area has a light blue bar with the text 'Select from Educational Institutions'. Below this is a form field labeled 'Educational Institutions Name *' with a dropdown menu. The dropdown is open, showing a search bar and a list of institutions. 'LORETO COLLEGE' is highlighted in blue. A blue arrow points from the text 'Loreto College' in the step instruction to this highlighted option. A red message box states 'Mandatory fields are marked with an asterisk (*)'. The footer includes '© State Bank of India' and links for 'Privacy Statement', 'Disclosure', and 'Terms of Use'.

State Bank Collect State Bank Mops

State Bank Collect / State Bank Collect Exit

State Bank Collect 08-Jun-2018 [09:15 AM IST]

Select from Educational Institutions

Educational Institutions Name *

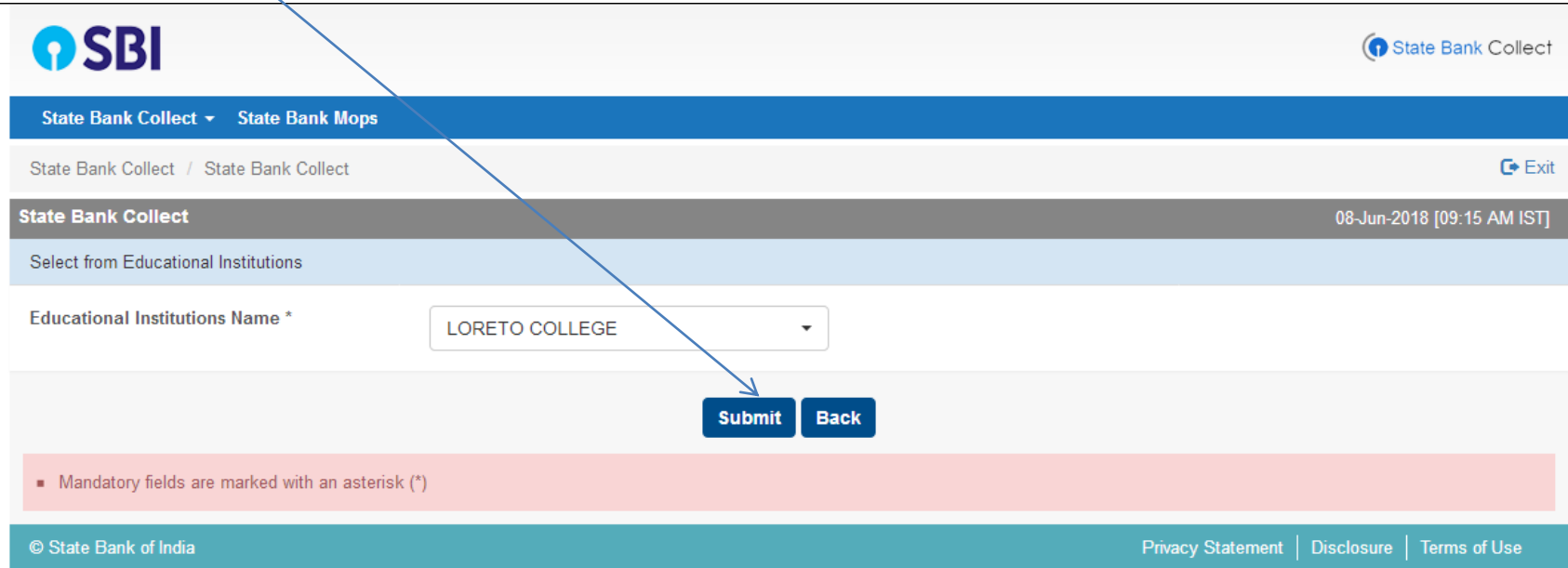
LORETO COLLEGE

KIDS LOVEDALE
KINGSTON EDUCATIONAL INSTITUTE
KRISHNA CHANDRA COLLEGE
KRISHNAGAR WOMEN'S COLLEGE ADMISSION
KVA EDUCARE LLP
LORETO COLLEGE
M/S KIDZEE BARASAT
MADHYAMGRAM B.ED. COLLEGE (M.ED COURSE)
MADHYAMGRAM B.ED. COLLEGE(B.ED AND D.E.)
MAGRAHAT COLLEGE
MAHAMMAD MINORITY COLLEGE
MAHARAJA NANDAKUMAR MAHAVIDYALAYA
MAHASIN B.ED. COLLEGE
MAHULASRIRAMKRISHNANTEACHERSTRAINING
MALDACOLLEGE
MAMATA SHANKAR BALLET TROUPE

Mandatory fields are marked with an asterisk (*)

© State Bank of India Privacy Statement Disclosure Terms of Use

Step 6: Click on the **Submit** Button



The screenshot displays the SBI State Bank Collect interface. At the top left is the SBI logo, and at the top right is the 'State Bank Collect' header. Below this is a blue navigation bar with 'State Bank Collect' and 'State Bank Mops'. A breadcrumb trail shows 'State Bank Collect / State Bank Collect' with an 'Exit' link. A grey bar indicates the date and time: '08-Jun-2018 [09:15 AM IST]'. The main content area has a light blue header 'Select from Educational Institutions'. Below this, the label 'Educational Institutions Name *' is followed by a dropdown menu showing 'LORETO COLLEGE'. A blue arrow points from the text 'Step 6: Click on the Submit Button' to the 'Submit' button. To the right of the 'Submit' button is a 'Back' button. A red warning box states: 'Mandatory fields are marked with an asterisk (*)'. The footer contains '© State Bank of India' and links for 'Privacy Statement', 'Disclosure', and 'Terms of Use'.

SBI State Bank Collect

State Bank Collect ▾ State Bank Mops

State Bank Collect / State Bank Collect [Exit](#)

State Bank Collect 08-Jun-2018 [09:15 AM IST]

Select from Educational Institutions

Educational Institutions Name *

Submit **Back**

■ Mandatory fields are marked with an asterisk (*)

© State Bank of India [Privacy Statement](#) | [Disclosure](#) | [Terms of Use](#)

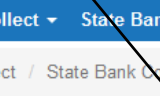
SBI

State Bank Collect

State Bank Collect ▾ State Bank Mops

State Bank Collect / State Bank Collect

State Bank Collect



LORETO
7, MIDDLETON

Provide details of payment

Select Payment Category *

-- Select Category --
BED Admission and Semester-1
BED Semester-2
BED Semester-3
BED Semester-4
MA Admission and Semester-1
MA Semester-2
MA Semester-3
MA Semester-4
Miscellaneous Payments
Semester-1 and Admission
Semester-2
-- Select Category --

17-Dec-2021 [07:30 AM IST]

Exit

Mandatory fields are marked with an asterisk (*)

The payment structure document if available will contain detailed instructions about the online payment process.

Date specified(if any) should be in the format of 'ddmmyyyy'. Eg., 02082008

© State Bank of India

Privacy Statement | Disclosure | Terms of Use



LORETO COLLEGE

7, MIDDLETON ROW, , KOLKATA-700071

Provide details of payment

Select Payment Category *

MA Semester-3

Bill Book No *

Name *

Tuition Fees *

6000

Fixed:Rs.6000

Semester Fees *

8000

Fixed:Rs.8000

Remarks

- Please enter your correct Bill Book No

Please enter your Name, Date of Birth (For Personal Banking) / Incorporation (For Corporate Banking) & Mobile Number.
This is required to reprint your e-receipt / remittance(PAP) form, if the need arises.

Name *

Date Of Birth / Incorporation *



Mobile Number *

Email Id

The screenshot displays the SBI website interface for online payments. The 'Select Payment Category' dropdown menu is open, showing a list of categories. The 'MA Semester-4' option is highlighted with a red circle. A black arrow points from this option to the 'LORETO' school logo on the left side of the page. The page header includes the SBI logo and 'State Bank Collect'. The page footer contains a copyright notice for State Bank of India and links for Privacy Statement, Disclosure, and Terms of Use.

State Bank Collect | **State Bank Mops**

State Bank Collect / State Bank Collect

State Bank Collect

17-Dec-2021 [07:30 AM IST]

LORETO
7, MIDDLETON

Provide details of payment

Select Payment Category *

-- Select Category --

- BED Admission and Semester-1
- BED Semester-2
- BED Semester-3
- BED Semester-4
- MA Admission and Semester-1
- MA Semester-2
- MA Semester-3
- MA Semester-4**
- Miscellaneous Payments
- Semester-1 and Admission
- Semester-2

-- Select Category --

▪ Mandatory fields are marked with an asterisk (*)

▪ The payment structure document if available will contain detailed instructions about the online payment process.

▪ Date specified(if any) should be in the format of 'ddmmyyyy'. Eg., 02082008

© State Bank of India

Privacy Statement | Disclosure | Terms of Use

Select the mode of payment. For payment through Net banking / Credit Card / Debit Card, choose your suitable option. **For payment by cash in any State Bank of India branch, click ‘SBI BRANCH’**

NET BANKING

CARD PAYMENT

UPI CASH PAYMENT


The screenshot displays the 'STATE BANK COLLECT MULTI OPTION PAYMENT SYSTEM' interface. It is organized into three main sections: 'Net Banking', 'Card Payments', and 'Other Payments Modes'. The 'Net Banking' section includes 'State Bank of India' (with a 'CLICK HERE' button) and 'Other Banks Internet Banking' (with a 'CLICK HERE' button). The 'Card Payments' section includes 'RuPay Card' (with a 'CLICK HERE' button), 'Credit Cards' (with a 'CLICK HERE' button), and 'Foreign Card' (marked 'NOT ENABLED'). The 'Other Payments Modes' section includes 'UPI' (with a 'CLICK HERE' button), 'NEFT/RTGS' (marked 'NOT ENABLED'), and 'SBI Branch' (with a 'CLICK HERE' button). Arrows from the headers point to these options: 'NET BANKING' points to 'State Bank of India' and 'Other Banks Internet Banking'; 'CARD PAYMENT' points to 'RuPay Card' and 'Credit Cards'; 'UPI' points to 'UPI'; and 'CASH PAYMENT' points to 'SBI Branch'.


Payment Mode	Bank Charges	Status
State Bank of India (Net Banking)	Rs 11.8	Available
Other Banks Internet Banking (Net Banking)	Rs 17.7	Available
RuPay Card (Card Payments)	Rs 0.0	Available
Credit Cards (Card Payments)	Rs 91.45	Available
Foreign Card (Card Payments)	--	NOT ENABLED
UPI (Other Payments Modes)	Rs 0.0	Available
NEFT/RTGS (Other Payments Modes)	--	NOT ENABLED
SBI Branch (Other Payments Modes)	Rs 59.0	Available

If you want to pay by cash then select State Bank of India branch, click ‘SBI BRANCH’ (red circle)


STATE BANK COLLECT MULTI OPTION PAYMENT SYSTEM


Net Banking



State Bank of India
Bank Charges: Rs 11.8
[CLICK HERE](#)



Other Banks Internet Banking
Bank Charges: Rs 17.7
[CLICK HERE](#)


Card Payments

 This payment mode is not available between 23:30 hours IST and 00:30 hours IST


RuPay Card
Bank Charges: Rs 0.0
[CLICK HERE](#)



Credit Cards
Bank Charges: Rs 91.45
[CLICK HERE](#)



Prepaid Card
Bank Charges: --
NOT ENABLED



Foreign Card
Bank Charges: --
NOT ENABLED

Other Payments Modes

UPI is not available between 22:30 hours IST and 23:30 hours IST


UPI
Bank Charges: Rs 0.0
[CLICK HERE](#)


NEFT
NEFT/RTGS
Bank Charges: --
NOT ENABLED


SBI Branch
Bank Charges: Rs 59.0
[CLICK HERE](#)

This page is displayed when you want to pay through 'State Bank BRANCH'. Click the link 'Click here to save....' to generate the Pre Acknowledgement Payment Form which, along with the cash shown in the aforesaid Payment Form, will be accepted in any branch of State Bank of India. A sample of the Pre Acknowledgement Payment Form is shown in the next page. **Click on the PDF icon shown in red to download the challan**

SBI State Bank Collect


State Bank Collect ▾ State Bank Mops

State Bank Collect / State Bank Collect [Exit](#)

State Bank Collect 08-Jun-2018 [09:32 AM IST]

Payment details captured successfully.
Please print & submit the Pre Acknowledgement Payment form to the Branch for payment.

Payment Details :

SBCollect Reference Number	DU90987554
Category	Online Application Fees
Form Number	123
Name	Samik
Date of Birth	3/2/1987
Father / Mother Name	M K BANERJEE
Mobile	9007938558
Application Fees	300
Transaction Charge	INR 59.00
Total Amount	INR 359.00
Remarks	 Click here to save the Pre-Acknowledgement Form in PDF

[Return to State Bank Collect Home Page](#)

© State Bank of India [Privacy Statement](#) | [Disclosure](#) | [Terms of Use](#)



Depositor Copy

Pre Acknowledgement Payment(PAP) Form for Payment through any SBI Branch

Date: 08-06-2018

Beneficiary/Remittance Details		
State Bank Collect Reference No.	DU90987554	
Beneficiary:	LORETO COLLEGE	
Category:	Online Application Fees	
Last Date of Payment:	31-07-2018 23:45	
Remitter	Samik	
	Rs	
Collection Amount		300.00
Commission		59.00
Total (Rupees Three Hundred Fifty Nine Only)		359.00
Details of Cash / Cheques	Rs	p
Total Rs		

Instructions for Depositor: This is not an e-receipt. After payment, please visit www.onlinesbi.com > 'State Bank Collect' and click on the hyperlink at the bottom of the page to generate the e-receipt.

(To be Filled in by the Bank)

Journal No: DU90987554

Branch Name: _____

Branch Code: Deposit Date:

Branch Stamp

Authorised Signatory



Branch Copy

Pre Acknowledgement Payment(PAP) Form for Payment through any SBI Branch

Branch Teller: Use SCR 008765 Deposit > Fee Collection > State Bank Collect

Date: 08-06-2018

Beneficiary/Remittance Details	
State Bank Collect Reference No.	DU90987554
Beneficiary:	LORETO COLLEGE
Category:	Online Application Fees
Last Date of Payment:	31-07-2018 23:45
Remitter	Samik
	Rs
Collection Amount	300.00
Commission	59.00
Total (Rupees Three Hundred Fifty Nine Only)	359.00

Mode of Payment (Choose Either Cash / Cheque)

Cash ☐ PAN:

Please quote your PAN for Cash remittance >= Rs. 50,000

Cash Notes	Amount	
	Rs	p
*2000		
*500		
*100		
*50		
*20		
*10		
Coins		
Total Rs		

Cheque ☐

Cheque No: _____ Cheque Date: _____

Drawee Bank: State Bank of India (other bank cheques not accepted under PAP)



Branch: _____

Signature of the Depositor

Space for Bank use

Branch Stamp

To Reprint Online Receipt: CLICK ON PAYMENT HISTORY



State Bank Collect ▾

State Bank Mops

State Bank Collect

Collect

Exit

Reprint Remittance Form

Payment History

/ Institution

13-Jun-2018 [01:37 PM IST]

State of Corporate / Institution *

----- Select State ----- ▾

Type of Corporate / Institution *

----- Select Type ----- ▾

Go

- Mandatory fields are marked with an asterisk (*)
- State Bank Collect is a unique service for paying online to educational institutions, temples, charities and/or any other corporates/institutions who maintain their accounts with the Bank.

© State Bank of India

Privacy Statement | Disclosure | Terms of Use

javascript:callURL('/sbicollect/sbclink/paymenthistory.htm')


To print e-receipt, click 'INB Reference Number' option and fill in the 'DU Reference Number' as seen in your 'Pre Acknowledgement Payment Form' and your Date of Birth / Mobile Number. Click the 'Go' button and print the e-receipt.

State Bank Collect

08-Jun-2018 [09:42 AM IST]

☐ Select a date range to view details of previous payments

Date of Birth *




(Date provided at the time of making payment)

Mobile Number(Enter 10 - digit) *


(Mobile Number provided at the time of making payment)

Start Date *



End Date *


8/6/2018



☒ Enter the INB Reference Number (Starting with 'DU') & DOB/Mobile Number to view a specific payment

DU Reference Number *


DU98452123



(As appearing in your pass book/statement in the narration pertaining to the transaction)

Date of Birth *

3/6/1999



(Date provided at the time of making payment)

OR

Mobile Number(Enter 10 - digit) *

(Mobile Number provided at the time of making payment)

Enter the text as shown in the image *

12B8A|

12B8A

Go