

WEST BENGAL STUDENT CREDIT CARD SCHEME



USER MANUAL FOR THE STUDENT CREDIT CARD

Step 1:

Please download the scheme document and read carefully before proceeding for registration.



Please keep the following documents with you before registration process.

- (a) Colour Photograph of the applicant (should be in .jpeg / .jpg between 50 KB and 20 KB)
- (b) Colour Photograph of the co-applicant / co-borrower (should be in .jpeg / .jpg format, between 50 KB and 20 KB)
- (c) Signature of the student (should be in .jpeg / .jpg format, between 50 KB and 10 KB)
- (d) Co-borrower / Guardian's signature (should be in .jpeg / .jpg, format, between 50 KB and 10 KB)
- (e) Student's AADHAR Card (should be in .pdf format, between 400 KB and 50 KB)



- (f) Student's Class 10th Board registration certificate (if no AADHAR card) (should be in *.pdf* format between 400 KB and 50 KB)
- (g) Guardian's Address Proof (should be in .pdf format between 400 KB and 50 KB)
- (h) Admission Receipt (should be in .pdf between 400 KB and 50 KB)
- (i) Student's PAN Card / undertaking if there is no PAN Card (should be in .pdf format between 400 KB and 50 KB)
- (j) Guardian's PAN Card / undertaking if there is no PAN Card (should be in .pdf format between 400 KB and 50 KB)
- (k) Relevant page of the brochure / document detaining course fee / tuition fee (should be in .pdf format between 400 KB and 50 KB)



Step 3:

Online Registration:

Visit www.wb.gov.in or https://banglaruchchashiksha.wb.gov.in and click STUDENT CREDIT CARD tab or Log in to https://wbscc.wb.gov.in Click on REGISTRATION OF STUDENT form option, fill up the Registration of Student form and then Click on Register button to generate user id and password.



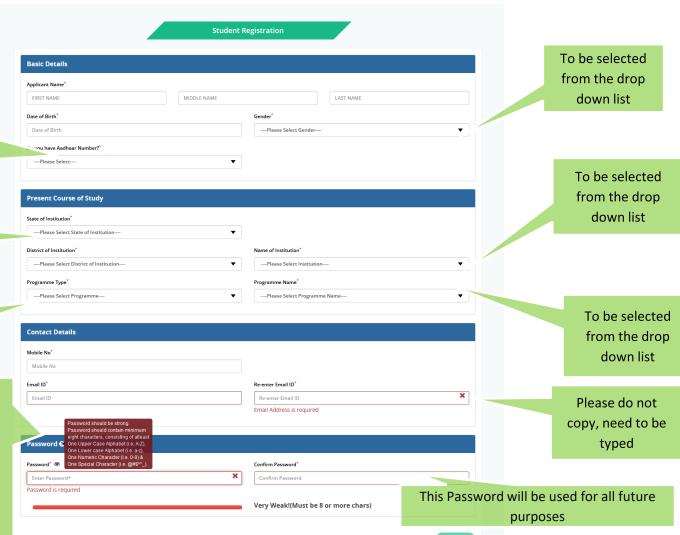
FORMAT OF THE STUDENT'S REGISTRATION FORM

To be selected from the drop down list (Yes/No)

To be selected from the drop down list

To be selected from the drop down list

Password should be strong. It should contain minimum eight characters consisting of at least one upper case Alphabet (i.e, A-Z), one lower case alphabet (i.e, a-z), One numeric character (i.e 0-9) & one special character (i.e., @#\$^)

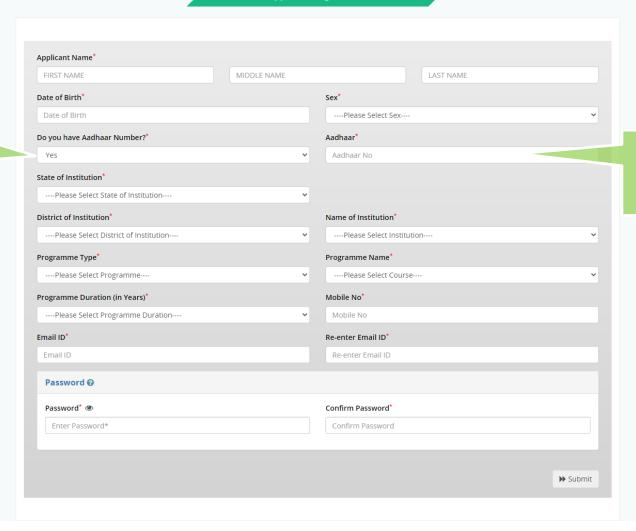




FORMAT OF THE STUDENT'S REGISTRATION FORM (WHEN THE STUDENT HAS AADHAAR CARD)

Applicant Registration

If the selection is YES



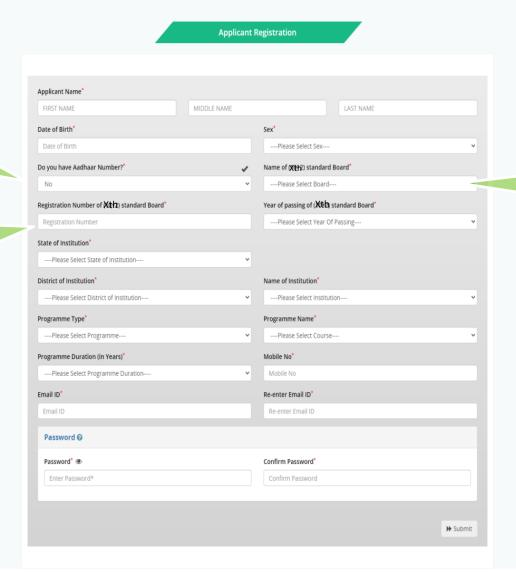
Then insert the Aadhaar No.



FORMAT OF THE STUDENT'S REGISTRATION FORM (WHEN THE STUDENT HAS NO AADHAAR CARD)

If the selection is NO

Type the Registration Number of (10th) standard board

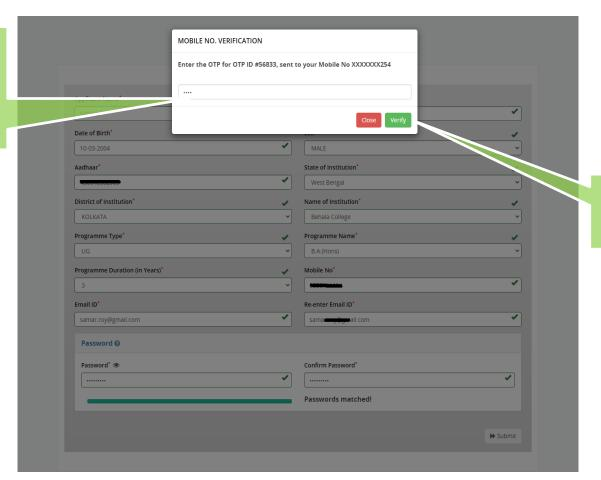


Then type the name of the 10th standard board



AFTER COMPLETION OF THE REGISTRATION PROCESS A UNIQUE ID WILL BE GENERATED WHICH WILL BE SENT TO YOUR MOBILE NUMBER WHICH WILL BE USED AS YOUR USER ID FOR SUBMISSION OF APPLICATION. THIS UNIQUE ID WILL BE USED AS USER ID FOR ALL FUTURE PURPOSES

Please enter the OTP sent to your mobile number during registration

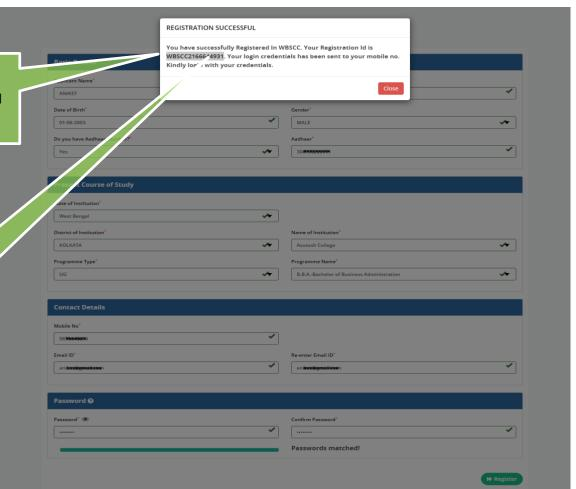


After entering the OTP, please click on verify



This message box will appear after successful registration

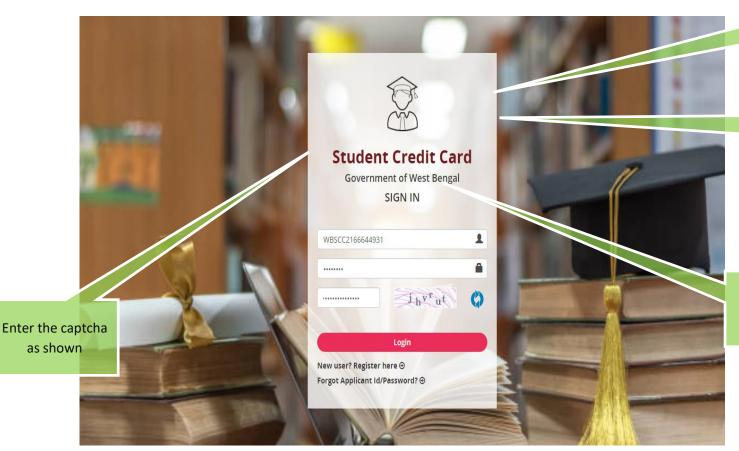
This registration number will be generated which will be used as User ID for all future purposes.





Step 3: Submission of application

Click STUDENT LOG IN button to get:



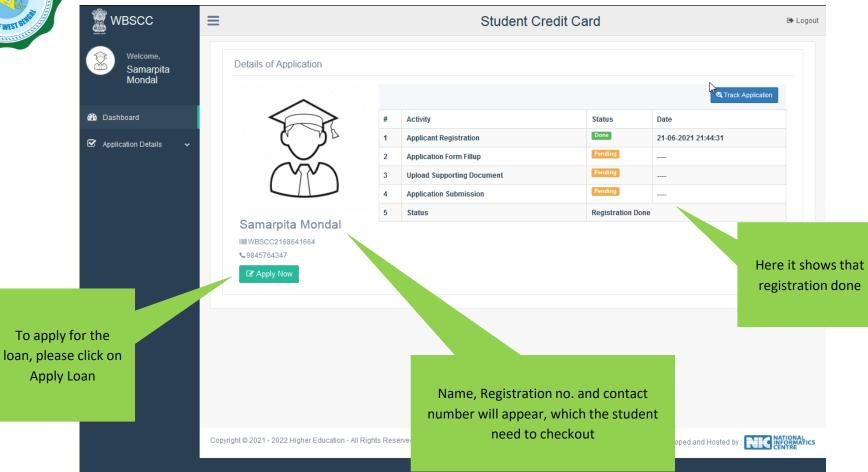
Please enter your Registration No.

Enter the Password

After entering the captcha, click login



APPLICANT DASHBOARD

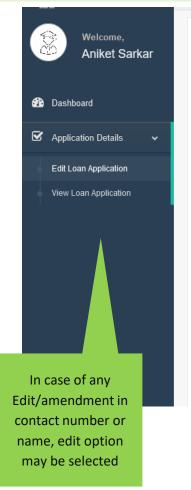


Personal Details Name of Student* ANIKET SARKAR Name of Father RAGHAB MIDDLE NAME SARKAR Name of Mother NILIMA MIDDLE NAME SARKAR Co-borrower/Legal guardian's RAGHAV SARKAR Students Mobile No:* 98**75549900**4 Relationship with Co-01-06-2003 Date of Birth* Gender* MALE Whether physically challenged: Student Caste* GENERAL No Do you have Aadhaar Yes Student's Aadhaar Card No: 30**81100000011** Number?: Last Qualification* HIGHER SECONDARY/EQUIVALENT Student's PAN Card:* ⚠ Download Undertaking Docume Co-borrower Details Co-Borrower's Occupation* BUSINESS 9856235412 Co-Borrower's Mobile No:* GENERAL Co-Borrower's Caste* Co-Borrower's Gender* MALE Co-Borrower's Address Proof: Voter ID Card Address Proof Document/ID ZICHISHONISTR Number Co-Borrower's PAN Card:* Co-Borrower's PAN Card No:* DARRHHHERRE Present Address Details House No: 77 Street Name:* FEDER PIN Code:* 700021 State* West Bengal District* KOLKATA Assembly* Entally (Vidhan Sabha constituency) Permanent Address Details House No: 77 FEDER Street Name:* PIN Code: 700021 West Bengal KOLKATA State* District* Assembly* Entally (Vidhan Sabha constituency) Course & Income Details Whether received/receiving any scholarship/free ship from any agency: Annual income of co-borrower 1000000 Programme Name UG B.B.A Programme:* (Course fee + tuition) 500000 Whether received any Yes (Indicative): Institutional brochure You have to upload relevant document later on document detailing the Course/Tuition fees : * Year of Commencement:* 2021 Year of Completion:* 2024 Loan amount required:* 450000 Loan amount In words:* FOUR LAKH FIFTY THOUSAND ONLY Bank Details of the Student IFS Code:* ALLA0210022 Name of Bank* ALLAHABAD BANK Branch Name: ALIPORE BRANCH, KOLKATA A/C No:* 65**7878799774**47 Bank For Loan* THE WEST BENGAL STATE COOPER. ~ Bank Branch For Loan* SALT LAKE CITY BRANCH Bank Details of the Co-borrower IFS Code:* ALLA0210022 Name of Bank* ALLAHABAD BANK ALIPORE BRANCH, KOLKATA Branch Name:



APPLICATION FORM EXPLAINED IN SECTIONS Personal Details

SECTION – I (WHEN THE STUDENT HAS AADHAR)



Personal Details			
Name of Student*	ANIKET	MIDDLE NAME	SARKAR
Name of Father	RAGHAB	MIDDLE NAME	SARKAR
Name of Mother	NILIMA	MIDDLE NAME	SARKAR
Co-borrower/Legal guardian's name*	RAGHAV	MIDDLE NAME	SARKAR
Students Mobile No:*	98 75840074	Relationship with Co- Borrower*	FATHER
Date of Birth*	01-06-2003	Gender*	MALE
Student Caste*	GENERAL Y	Whether physically challenged:	No
Do you have Aadhaar Number?:	Yes	Student's Aadhaar Card No:	30 8480003884
Last Qualification*	HIGHER SECONDARY/EQUIVALENT V		
Student's PAN Card:*	No v	⚠ Download	Undertaking Document

FORMAT OF UNDERTAKING, IF THERE IS NO PAN

That I SANDIP DAS undertake to apply for PAN as per the Income Tax Act and to furnish the same before sanction/Disbursement of the Loan under Student Credit Card Scheme.

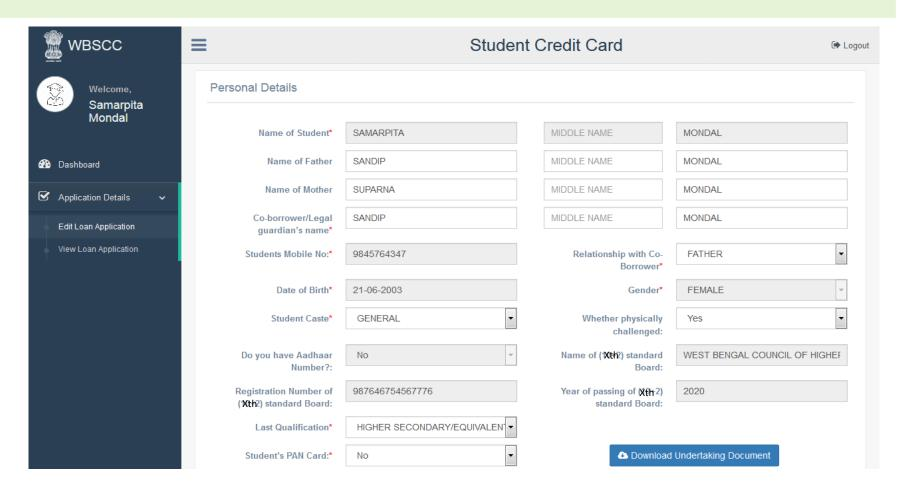
Date:

Signature of the applicant

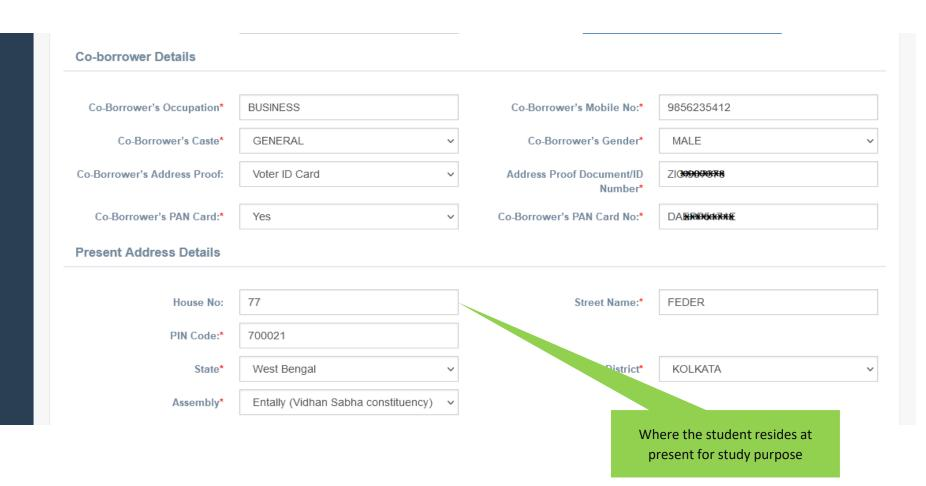
To be uploaded latter

Personal Details

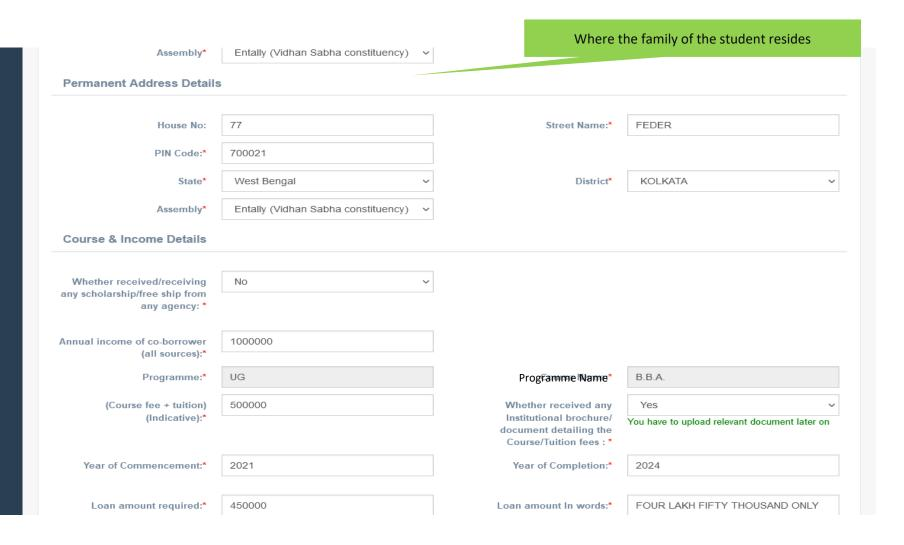
SECTION -I (WHEN THE STUDENT HAS NO AADHAR)



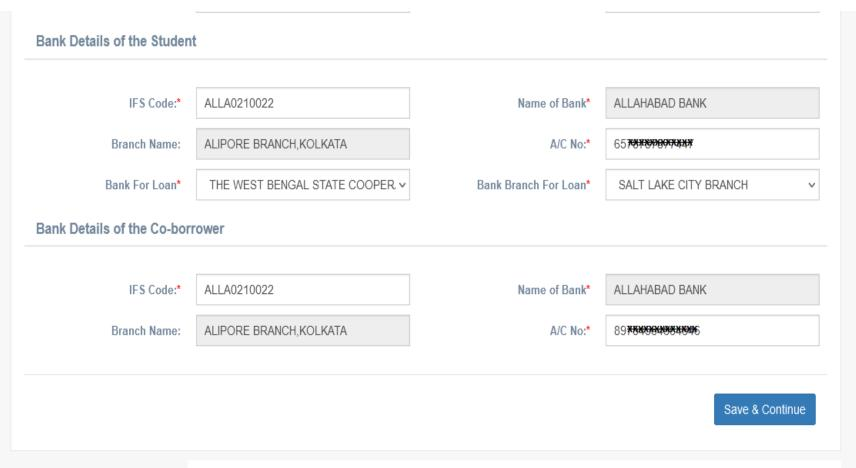
SECTION – II (CO-BORROWER AND PRESENT ADDRESS DETAILS)



SECTION -III (PERMANENT ADDRESS AND COURSE & INCOME DETAILS)



SECTION – IV (BANK DETAILS OF STUDENTS AND CO-BORROWER)





ANT OF WEST DATE.

Latest Colour photograph of the student in specified format

wbscc w

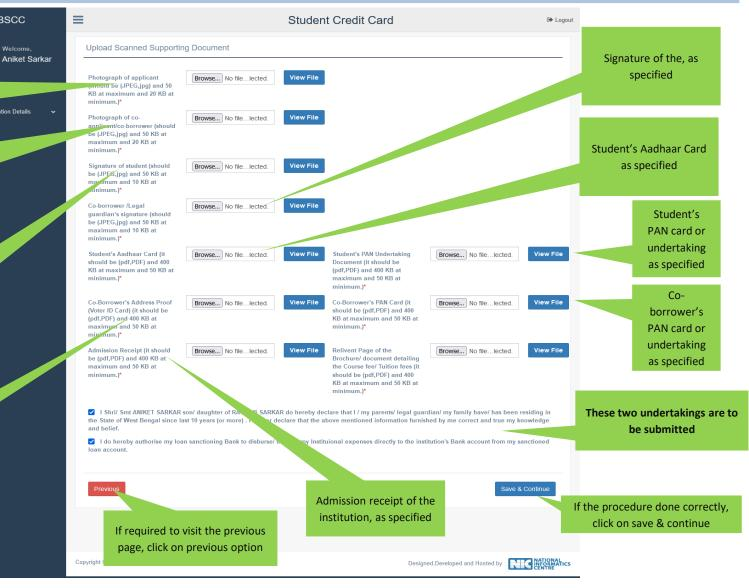
Application Details

Latest Colour photograph of the coapplicant/coborrower as specified

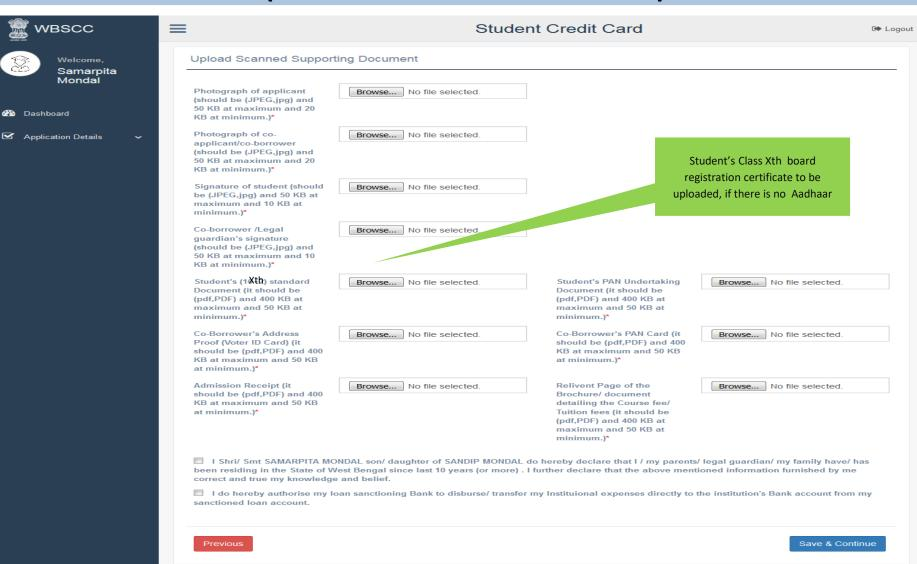
Signature of the student, as specified

Co-borrower's Address proof.

APPLICANT'S DOCUMENT UPLOADING (WHEN THERE IS AADHAR)

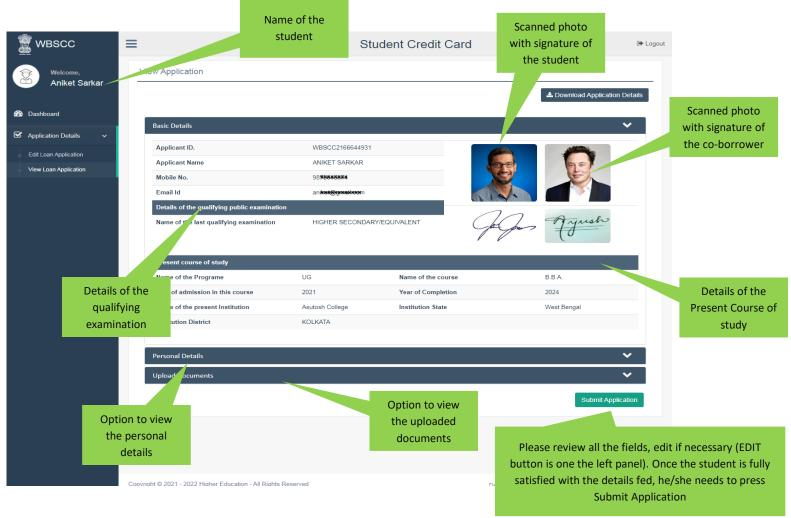


APPLICANT'S DOCUMENT UPLOADING (WHEN THERE IS NO AADHAR)





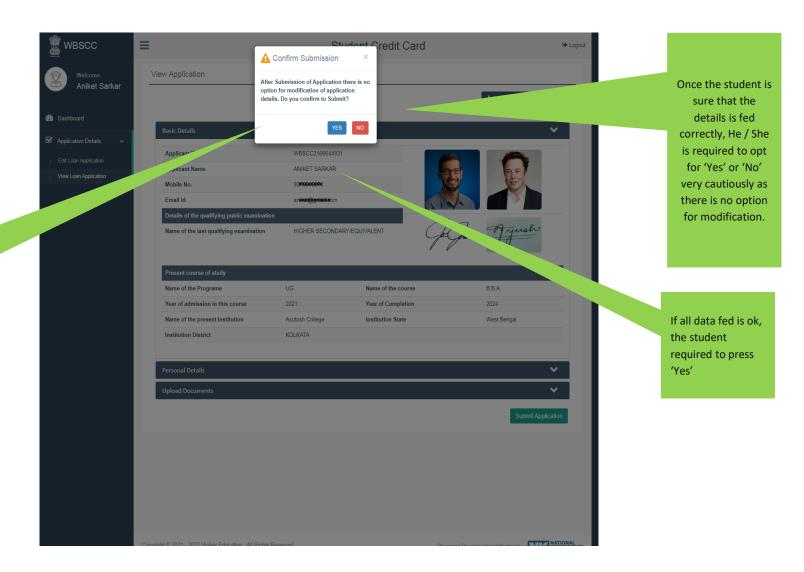
APPLICANT'S PROFILE VIEW ONCE THE STUDENT OPT FOR SAVE AND CONTINUE IN THE PREVIOUS PAGE THIS PAGE WILL OPEN UP





APPLICANT'S PROFILE AFTER FINAL SUBMISSION

Once the student submits the application, this pop up menu appears.

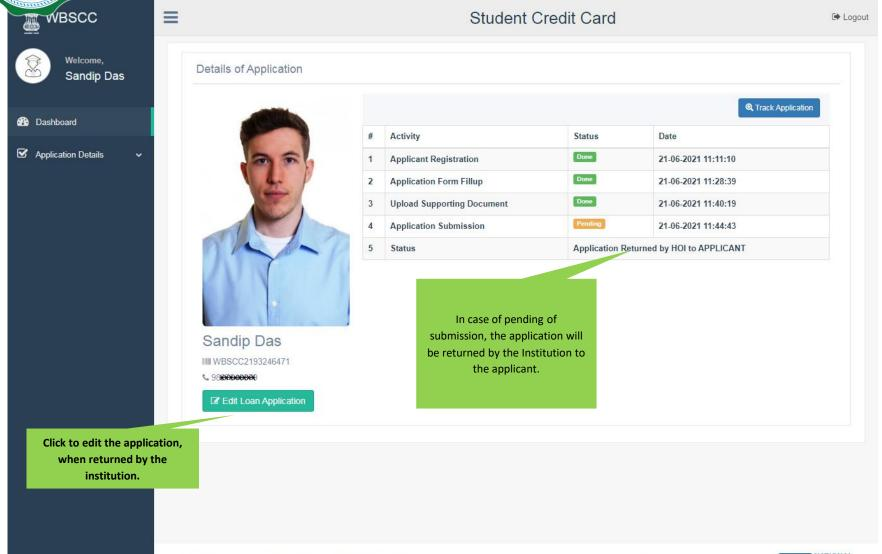




AFTER SUBMISSION, THIS DASHBOARD APPEARS

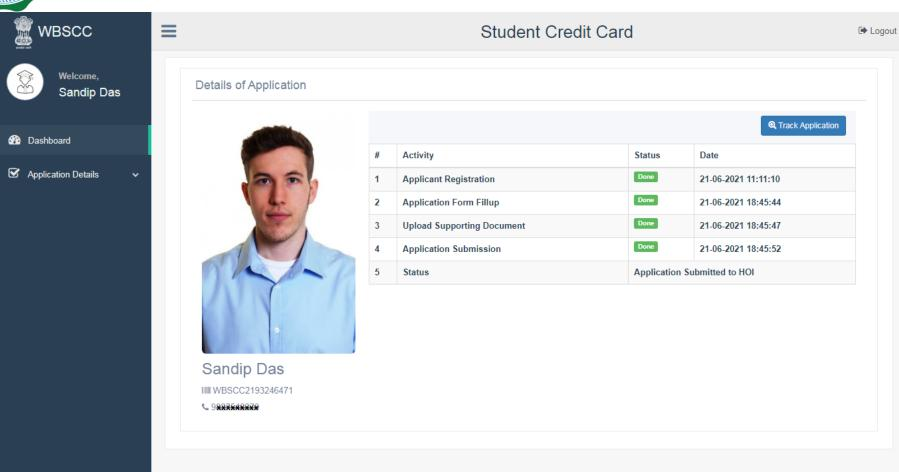


WHEN THE APPLICATION IS RETURNED BY THE INSTITUTION TO THE APPLICANT (IN CASE OF ANY DISCREPANY, IF DETECTED BY THE INSTITUTION)





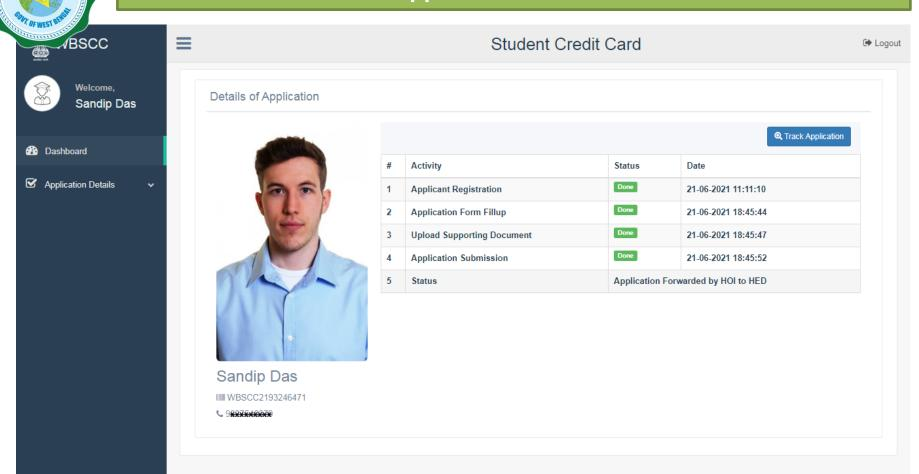
WHEN THE FORM IS SUCCESSFULLY SUBMITTED





STATUS VIEWED BY THE APPLICANT IN THE DASHBOARD

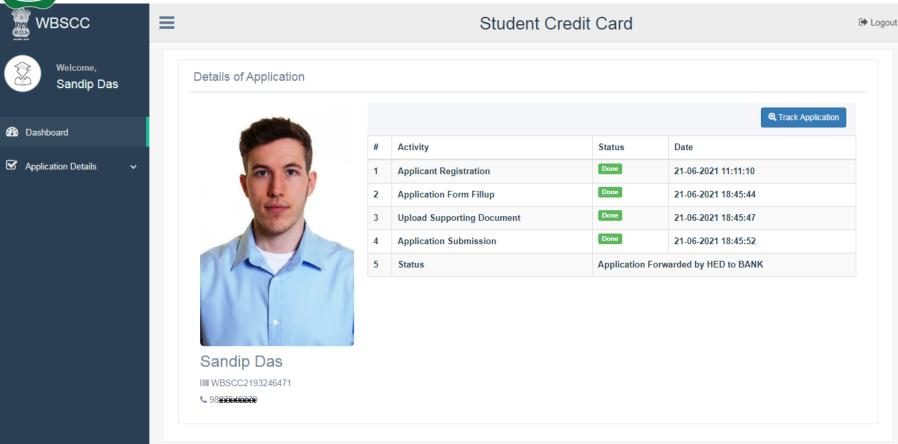
When the application is forwarded to HED






STATUS VIEWED BY THE APPLICANT IN THE DASHBOARD

When the application is forwarded to Bank by HED





WHEN THE APPLICANT FORGOT APPLICATION ID / PASSWORD

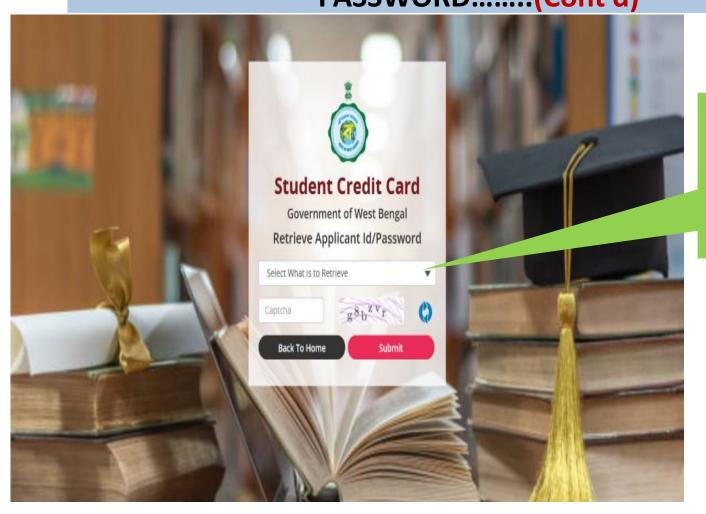


In case the student forgets Applicant ID / Password , He/ She needs to press Forgot Applicant ID /Password



WHEN THE APPLICANT FORGOT APPLICATION ID / PASSWORD

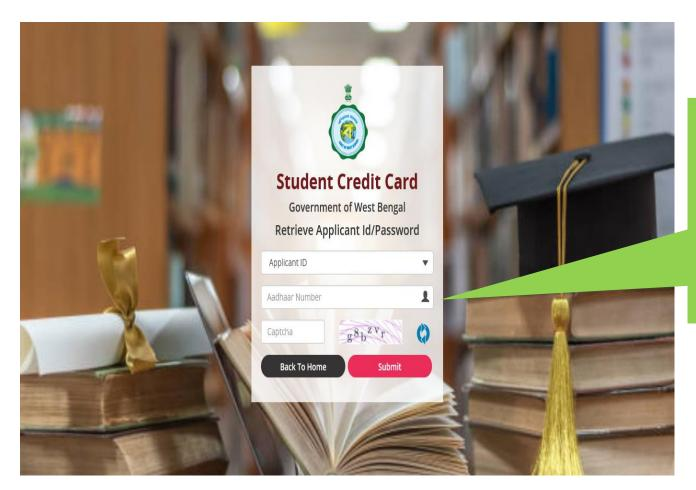
PROCEDURE - HOW TO RETRIEVE APPLICATION ID / PASSWORD......(Cont'd)



The applicant needs to select from the dropdown list what to retrieve and then press the submit button



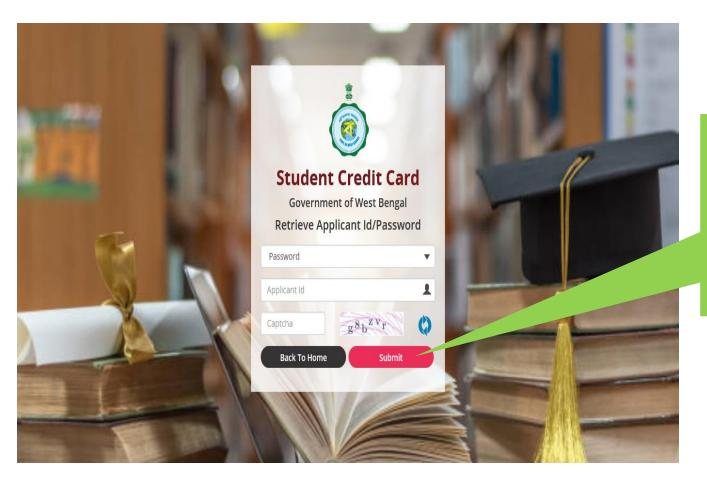
WHEN THE APPLICANT FORGOT APPLICATION ID / PASSWORD PROCEDURE - HOW TO RETRIEVE APPLICATION ID / PASSWORD...(Cont'd)



In case the Applicant ID / User ID is forgotten, the student needs to opt for 'Applicant ID' and endorse his / her Aadhaar No. or Class Xth Reg. No.(if no Aadhar) and fill up captcha, thereafter he / she needs to press submit button , the details will be sent to the registered mobile number



WHEN THE APPLICANT FORGOT APPLICATION ID / PASSWORD PROCEDURE - HOW TO RETRIEVE APPLICATION ID / PASSWORD(Cont'd)



In case the password is forgotten,
the student needs to opt for
'Password' from dropdown
option then fed the Applicant ID
and insert captcha thereafter
press submit button, the details
will be sent to the registered
mobile number